#### **CLOUD-BASED COLLABORATION**

## **COLLABORATE® Versa® Lite CT**



COLLABORATE® Versa Lite CT features a USB audio-enabled Beamforming Ceiling Tile Microphone Array that brings cost-effective and superb professional conferencing audio to small-and mid-sized meeting rooms.

- > Great room solution dramatically enhances the audio experience for any cloudcollaboration application with no external DSP needed
- > BMA CT with built-in AEC and adaptive steering (think of it as smart switching) provides impeccable room coverage.
- > Includes 2x10 Watt power amps.
- > Easily and quickly configure the system using CONSOLE® Al Lite software with Audio Intelligence and Auto Connect™.
- Connect laptop or room PC to the BMA CT directly through the USB port on the Versa USB. The included 50-foot CAT6 cable connects the Versa USB to the BMA CT.

- > Add ClearOne's Wall-Mount Bluetooth Expander to enable mobile devices to join the conference wirelessly.
- Complete your system with any UNITE® conferencing camera.
- > Add a Versa Hub for single-cable connection for cloud-based collaboration.
- ClearOne's BMA technology is protected by at least a dozen patents and pending patent applications.
- Delivering superb coverage and quality at an unbeatable price, the Versa Lite CT is easy to install and easy to use.

Enhances Any Cloud-Based App
Great room solution – dramatically
enhances the audio experience for any

cloud-based collaboration application.



Complete and Convenient Collaboration Complete your system with any UNITE camera, and add a Versa Hub for singlecable cloud-based collaboration.

1

#### **APPLICATIONS**

- Video conferencing
- Audio conferencing
- In-Room presentation

#### WORKSPACES

- Executive offices
- Small-to mid-sized meeting rooms
- Boardrooms

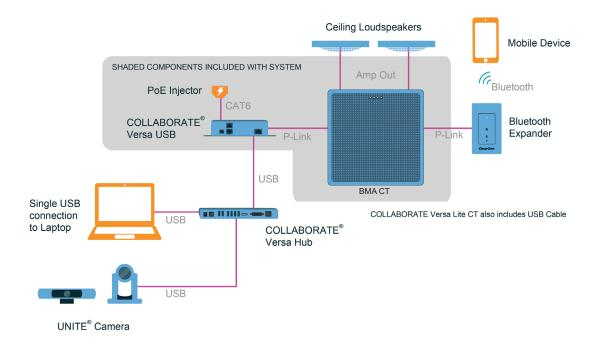


#### **CLOUD-BASED COLLABORATION**

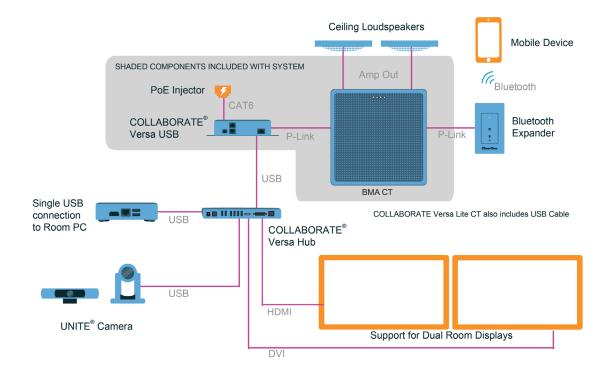
# VISUAL COLLABORATION

Versa Lite CT brings cost-effective and superb professional conferencing audio to small-and mid-sized meeting rooms—just add a laptop or room PC and displays. Expand your system with optional ClearOne peripherals—Wall-Mount Bluetooth Expander, UNITE conferencing cameras, and ClearOne ceiling loudspeakers.

Versa Lite CT using laptop with optional ClearOne peripherals— COLLABORATE Versa Hub, choice of UNITE conferencing cameras, and Wall-Mount Bluetooth Expander



Versa Lite CT using room PC and 2 room displays, with optional ClearOne peripherals— COLLABORATE Versa Hub, choice of UNITE conferencing cameras, and Wall-Mount Bluetooth Expander

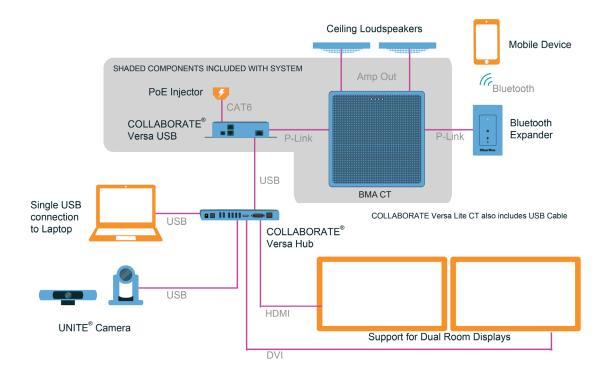




### **CLOUD-BASED COLLABORATION**

# VISUAL COLLABORATION

Versa Lite CT using laptop and 2 room displays, with optional ClearOne peripherals— COLLABORATE Versa Hub, choice of UNITE conferencing cameras, and Wall-Mount Bluetooth Expander



## **COLLABORATE® Versa® Lite CT**

#### **INCLUDES**

- •BMA CT 24in or BMA CT 600mm
- COLLABORATE Versa USB
- PoE Injector Kit
- •RJ-45 CAT6 Cable 50'

#### **BMA CTH**

#### **24 MICROPHONES**

- Number of Beams: Two patterns, either 5 or 6 beams
- Polar Pattern: Custom
- Frequency Response: 150 Hz 16 kHz, +/- 3dB
- Dynamic Range: 150 Hz 16 kHz, > 70dB

#### **AMPLIFIER OUTPUT**

- •Type: 5.08 mm Black Header, Male, Phoenix type Euroblock
- Audio: 2 channels
- •Output Power: 2x10 W Max, 8Ω load\*
- Frequency Response: 20 Hz 22 kHz @ +10 dBu,
  +/ 0.5 dB

#### CONFIGURATION

- •Acoustic Echo Cancellation (AEC) on/off
- · Noise Cancellation (NC) on/off
- Automatic Level Control (ALC) on/off
- •Gain adjust
- Mute on/off

#### **POWER SELECTION SWITCH**

Type: Slide Switch

#### **CONFIGURATION & ADMINISTRATION SOFTWARE**

•CONSOLE® Al Lite Software

#### **MOUNTING**

• Ceiling mount (24" or 600 mm drop-ceiling grid)

#### **DIMENSIONS**

- •24" BMA CT
  - •23.72 x 23.72 x 2.13" (602.5 x 602.5 x 54.1 mm)
- •600 mm BMA CT:
  - •23.33 x 23.33 x 2.13" (592.5 x 592.5 x 54.1 mm)

#### **WEIGHT**

•BMA CT - 7.7 lbs (3.5 Kg)

#### **COLLABORATE VERSA USB**

- •Port Type: USB-B Connector
- Audio: Digital audio, 2 x 2 bidirectional channels
- •Sample Rate: 48 kHz
- Sample Bit Depth: 24 Bit
- Compatible: USB 2.0, USB 3.0
- •USB Cable Distance: 16 feet (5 meters)
- Compatible: Windows & Mac OS devices

#### P-LINK PERIPHERAL BUS

- •Ports Type: RJ-45 (Cat5e or Cat6)
- •P-Link In & Out: Proprietary Peripheral Bus
- PoE In
  - •P-Link In Port
  - •PoE 802.3af Mode B, Midspan
  - •Power on "spare pairs" 4,5 and 7,8
- Cable: Solid core 24AWG, factory terminated Cat 5e or Cat 6 cable
- Distance: Up to 200 feet (60 meters)

#### **POWER SELECTION SWITCH**

- •Sensor Type: Slide Switch
- Toggle toward P-Link to power device by P-Link
- Toggle toward PoE to power device by PoE Injector

#### **PoE In PORT**

- •Port Type: RJ-45 port
- PoE: 802.3af or 802.3at PoE/PoE+ injector input

#### MOUNTING

- Rack-shelf mount
- •Under the table mount
- Wall mount
- Ceiling mount

#### DIMENSION & WEIGHT

- Width x Depth x Height:
  - Without rack-ears:
    - •5.5" x 1.6" x 4.1" (139.7 x 106.68 x 104.14 mm)
  - With rack-ears:
  - •6.8" x 1.7" x 4.1" (172.72 x 4.3.18 x 104.14 mm)
- •Unit Weight: 0.88 lbs (0.4 kg)

## **COLLABORATE® Versa® Lite CT**

#### **SYSTEM POWER & THERMAL**

- Power Type: PoE/PoE+
- Port Type: RJ-45
- •PoE In/P-Link In: 802.3af or 802.3at PoE/PoE+
- Power Source: PoE Injector or equivalent
- PoE: IEEE 802.3at compliant devices providing 56V and 640 mA (36 W).
- •P-Link In Mode B
- Power Consumption:
  - •100-240 VAC, 50/60 Hz, 3 Watts Typical
  - •38 W at max power 1kHz (2 x 10 W)
  - Thermal: 130 BTU/Hr at max power
  - Operating Temperature: 14° F/-10° C to 104° F/40° C ambient temperature

#### **PART NUMBERS**

### 930-3200-010-U - COLLABORATE Versa Lite CT INCLUDES

- •910-3200-205-U BMA CT 24 in
- •910-3200-305 COLLABORATE Versa USB
- •910-3200-202 PoE power supply kit
- •910-3200-202 FOE power supply kit
- •910-3200-204-50 RJ45 CAT6 Cable 50'

#### 930-3200-010-I - COLLABORATE Versa Lite CT INTL

#### **INCLUDES**

- •910-3200-205-I BMA CT 600 mm
- •910-3200-305 COLLABORATE Versa USB
- •910-3200-202 PoE power supply kit
- •910-3200-204-50 RJ45 CAT6 Cable 50'

#### BMA CT MOUNTS FOR NON-TILE CEILINGS

- •910-3200-210 BMA Surface-Mount Kits 24 in
- •910-3200-210-I BMA Surface-Mount Kits 600 mm
- •910-3200-212 BMA Recessed-Mount Kits 24 in
- •910-3200-212-I BMA Recessed-Mount Kits 600 mm

#### **OPTIONAL CLEARONE PERIPHERALS**

- •UNITE® 150 PTZ Camera
- CONVERGE® Wall-Mount Bluetooth Expander
- COLLABORATE® Versa Hub
- Ceiling Loudspeakers

#### **SALES AND INQUIRIES**

Headquarters

5225 Wiley Post Way Suite 500

Salt Lake City, UT 84116

US & Canada

Tel: +1.801.975.7200

International

Tel: +1.801.975.7200

Sales

Tel: +1.801.975.7200 sales@clearone.com

**TechSupport** 

Tel: +1.801.974.3760

audiotech support @clear on e.com