ClearOne.

ACCESSORIES

AUDIO CONFERENCING

BMA RECESSED-MOUNT KIT







The BMA Recessed-Mount Kit allows for a flush-mount of a BMA in solid or non-dropped ceilings. The kit provides a professional, finished look when installed in a drywall ceiling. Easy to assemble, it fits the BMA CT and and BMA CTH. 24 inch and 600 mm models are available to accommodate local design standards.

- > Material
 - · 6063-T5 Aluminum Alloy
- > Dimensions
 - 24 IN: 25.46 x 25.46 x 1.60 in
 - 600 mm: 639 x 639 x 41.0 mm
- > Color
 - White
- > Components
 - Aluminum frame (4)
 - Screws (8)
- > Part Numbers
 - 910-3200-212 BMA RECESSED MOUNT KIT 24 IN
 - · 910-3200-212-I BMA RECESSED MOUNT KIT 600MM



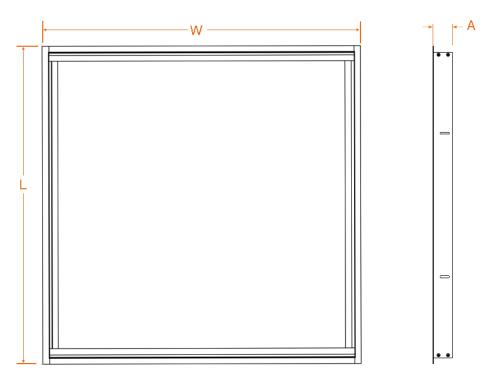




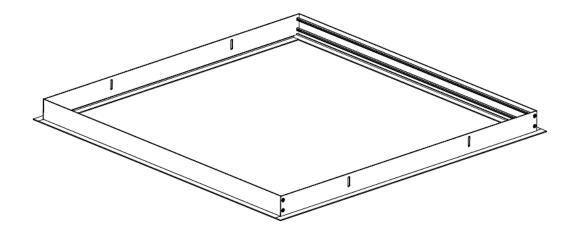
ClearOne.

BMA RECESSED-MOUNT KIT

Dimensions



	Part Number	L	W	Rough-in Cut Out	Α
24 IN	910-3200-212	25.46 in	25.46 in	24.88 x 24.88 in	1.61 in
		(646.8 mm)	(646.8 mm)	(632 x 632 mm)	(41.0 mm)
600 MM	910-3200-212-I	639.0 mm	639.0 mm	625 x 625 mm	41.0 mm
		(25.16 in)	(25.16 in)	(24.61 x 24.61 in)	(1.61 in)



ClearOne. BMA RECESSED-MOUNT KIT

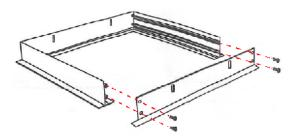
Installation

To install the recessed mount kit, assemble the frame, attach the frame to building structure, then place the BMA in the frame.

The instructions below explain two methods to attach the frame to building structure: cabling and wood blocking.

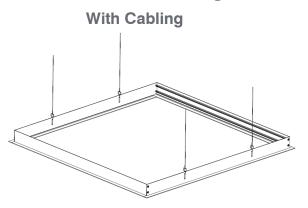
Assemble the Frame

With the M3.5X12 screws, attach the 4 frame pieces at each corner.

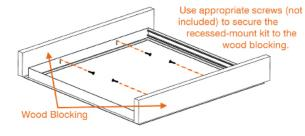


Important!	Included Components:		
 Examine shipment and report damage to your transportation carrier. 	 Frame piece with holes (2) Frame piece w/o holes (2) M3.5X12 self-tapping screw (8) 		
 Install in accordance with all applicable national and local codes. 			
 Ensure that power is off before you start installation. 			

Attach the Frame to Building Structure



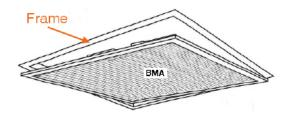
With Wood Blocking



Warning! Wood blocking must be independently supported by building structure.

Place the BMA in the Frame

Lift the BMA into the inside of the frame and place it so it rests on the recessed edges of the frame.



SALES AND INQUIRIES

Headquarters	US & Canada	International	Sales	Tech Support
5225 Wiley Post Way	Tel: 801.975.7200	Tel: +1.801.975.7200	Tel: 801.975.7200	Tel: 801.974.3760
Suite 500	Fax: 801.303.5711	global@clearone.com	sales@clearone.com	techsupport@clearone.com
Salt Lake City, UT 84116				

Other product names and logos may be registered trademarks of their respective owners who do not necessarily endorse ClearOne or ClearOne's products. All rights reserved. Information in this document subject to change without notice. QSG-0098-001 v1.0 September 2020 ©2020 ClearOne.